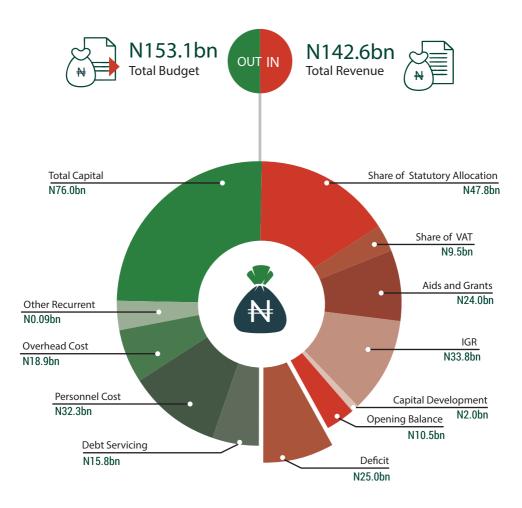
EDO STATE
2017 BUDGET(BUDGET OF CONSOLIDATION)







FISCAL FRAMEWORK





REVENUE COMPOSITION

Where will the Money come from? **RECURRENT REVENUE**




2

N47.80bn



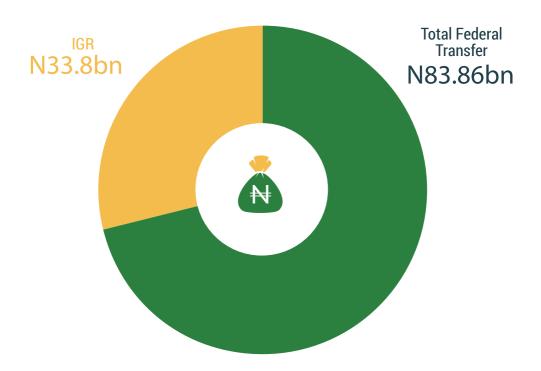
BORROWING PLANS



N25bn External Loans



FEDERAL TRANSFERS VERSUS IGR

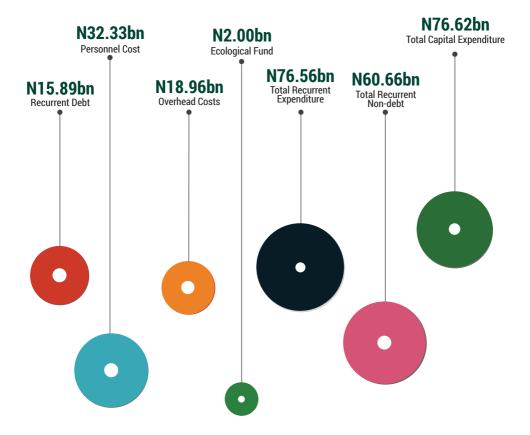


4



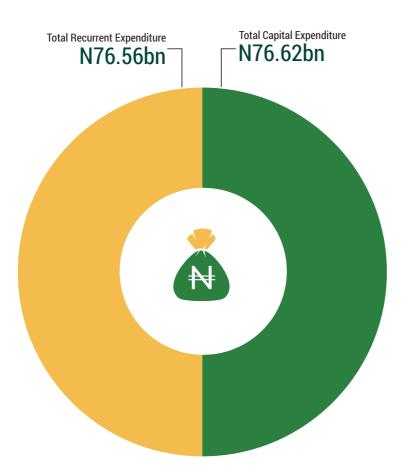
WHERE WILL THE MONEY GO?

EXPENDITURE





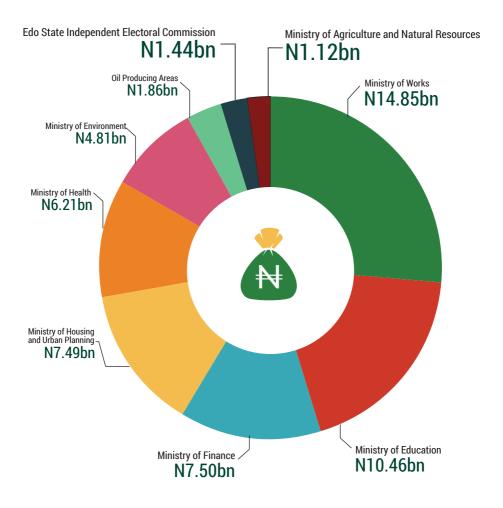
TOTAL RECURRENT EXPENDITURE VERSUS TOTAL CAPITAL EXPENDITURE





SECTORAL ALLOCATION

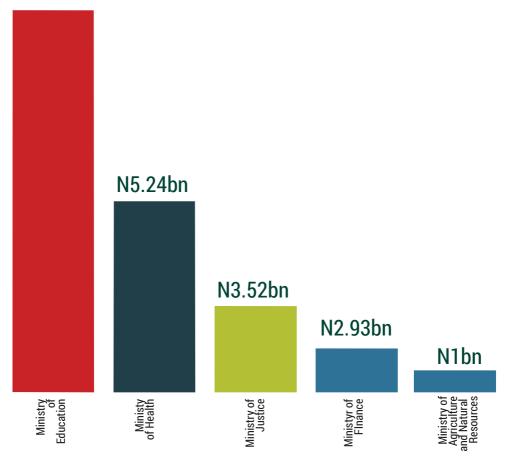
TOP CAPITAL ALLOCATIONS





TOP SPENDING MDAs

N14.67bn





EDO DEBTS



External Debt \$183.64m

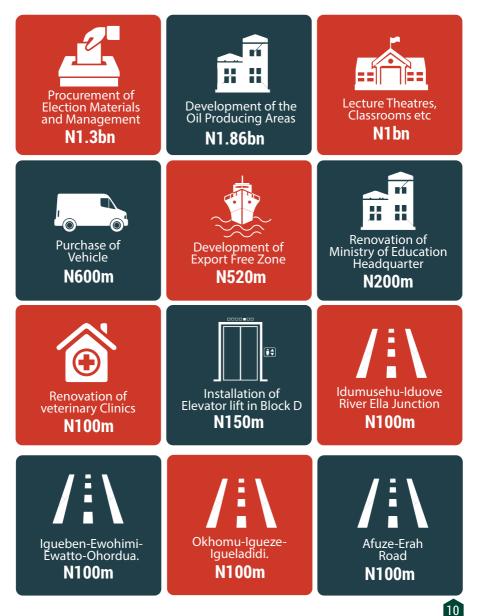


₩

Internal Debt N45.09bn



SELECTED CAPITAL PROJECTS



Edo state plans to spend N153.19bn in 2017.The state government is to generate N33.83bn internally.

The sum of N76.57bn(49.98% of the projected budget) is to be spent on recurrent expenditure while N76.62bn(50.02% of the projected budget) is to be spent on Capital expenditure.

The state is to fund the deficit of N25 billion in the 2017 budget from external borrowing specifically, from the third tranche of the World Bank support loan facility.

Edo state External debt stood at \$183.64m while Internal debt stood at N45.09bn as at December 31st 2016.

Address: 55 Moleye Street, Sabo, Yaba, Lagos, Nigeria

Web: www.yourbudgit.com Twitter: @BudglTng Facebook: facebook.com/budgitng