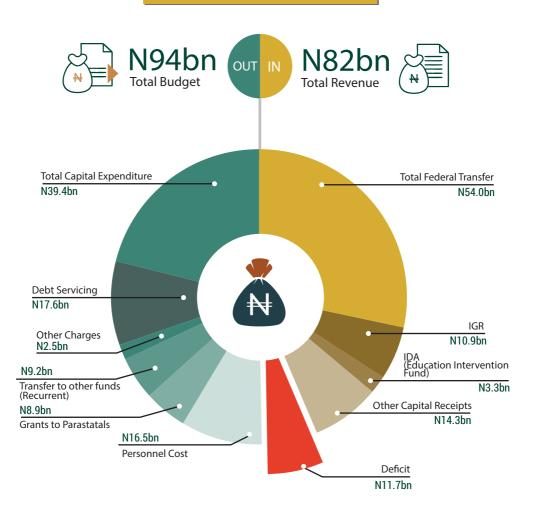
BUDGET OF CONSOLIDATION FOR HIGHER HEIGHTS







FISCAL FRAMEWORK





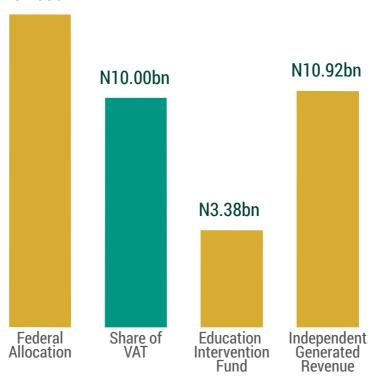


REVENUE COMPOSITION

Where will the Money come from?

RECURRENT REVENUE



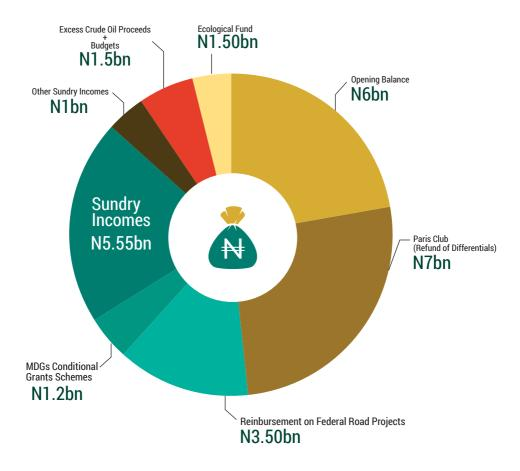


N55.30bn

Total Recurrent Revenue

B

CAPITAL RECEIPTS

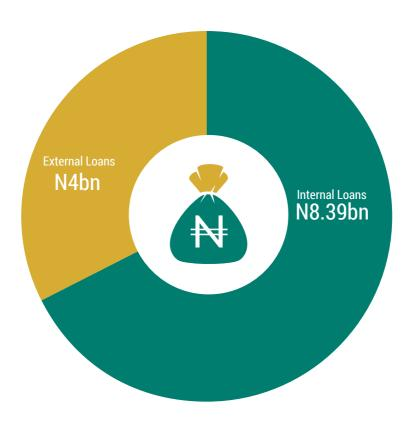


N82.06bn

Total Capital Receipts



BORROWING PLANS



N12.39bn

Total Loans

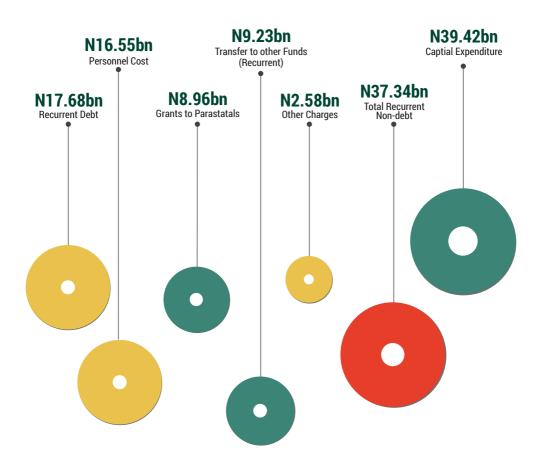
FEDERAL TRANSFERS VERSUS IGR



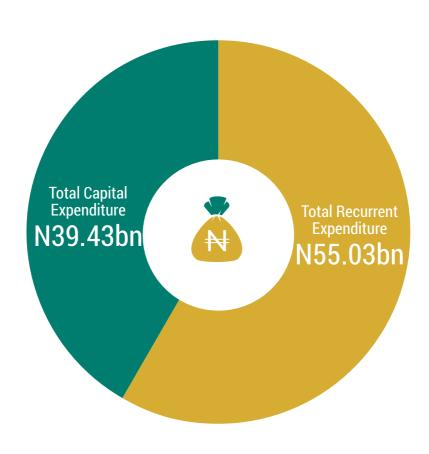


WHERE WILL THE MONEY GO?

EXPENDITURE



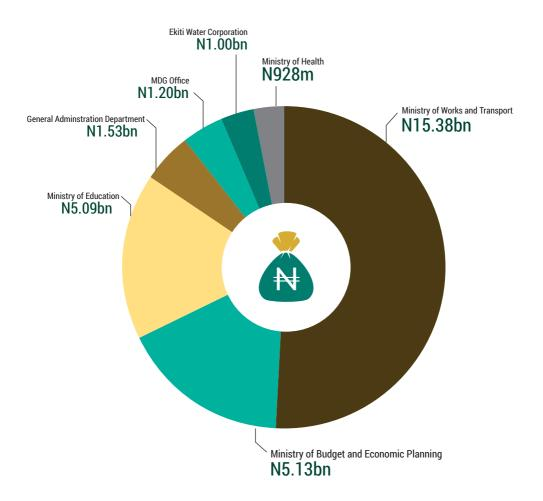
TOTAL RECURRENT EXPENDITURE VERSUS TOTAL CAPITAL EXPENDITURE



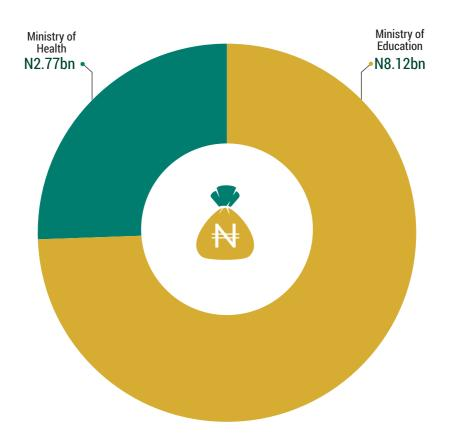


SECTORAL ALLOCATION

TOP CAPITAL ALLOCATIONS



TOP SPENDING MDAs





EKITI DEBTS



External Debt

\$56.88m



Internal Debt

N85.05bn

SELECTED CAPITAL PROJECTS



Construction of overhead bridge/Flyover bridge at Ado - Ekiti

N3.80bn



Construction of Ultra Modern Market (Oia - Oba)

N1.75bn



Rural eletrification projects: oyomokore, ile ona,lwaji, Igeede

N105m



Purchase/Maintenance of Generating set & bulk spare part

N3.80bn



Rehabilitation, Sustainability and Maintenance of Water Schemes

N500m



Ero dam water supply project.

N200m



Purchase of furniture and equipment

N₅m



Patching of Ekiti Roads

N300m



Construction of New Governor's Office

N810m



Construction of Ultra Modern Market (Oja -Oba)

N1.75bn



Procurement of two waste Vans

N30m

Construction of 800 Seater Lecture Theatre N130m

Ekiti state plans to spend N94.46bn in 2017. The state government is to generate N10.93bn internally.

The sum of N55.03bn(58.26% of the projected budget) is to be spent on recurrent expenditure while N39.43bn(41.74% of the projected budget) is to be spent on Capital expenditure.

Ekiti state External debt stood at \$56.88m while Internal debt stood at N85.05bn as at December 31st 2016.

Address: 55 Moleye Street, Sabo, Yaba, Lagos, Nigeria

Web: www.yourbudgit.com

Twitter: @BudglTng

Facebook: facebook.com/budgitng