KATSINA STATE 2017 BUDGET

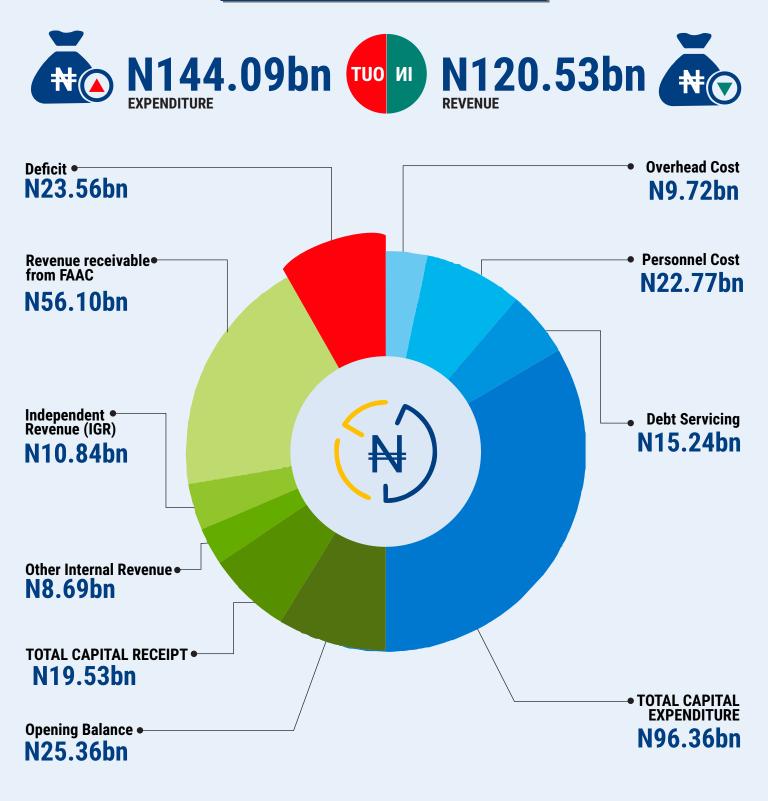
THE BUDGET OF STANDARDIZATION OF ALL CAPITAL PROJECTS







FISCAL FRAMEWORK

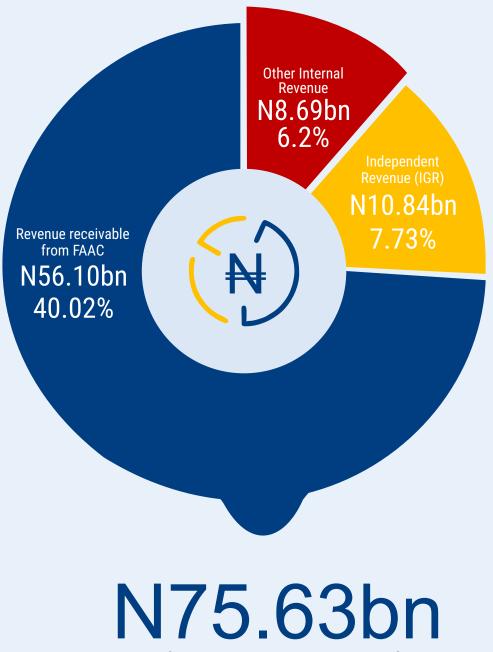






WHERE WILL THE MONEY COME FROM?

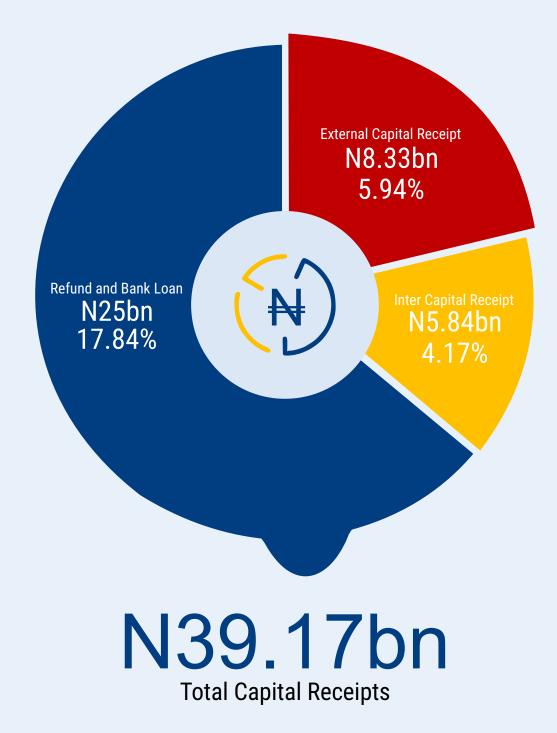
RECURRENT REVENUE



Total Recurrent Revenue Budget

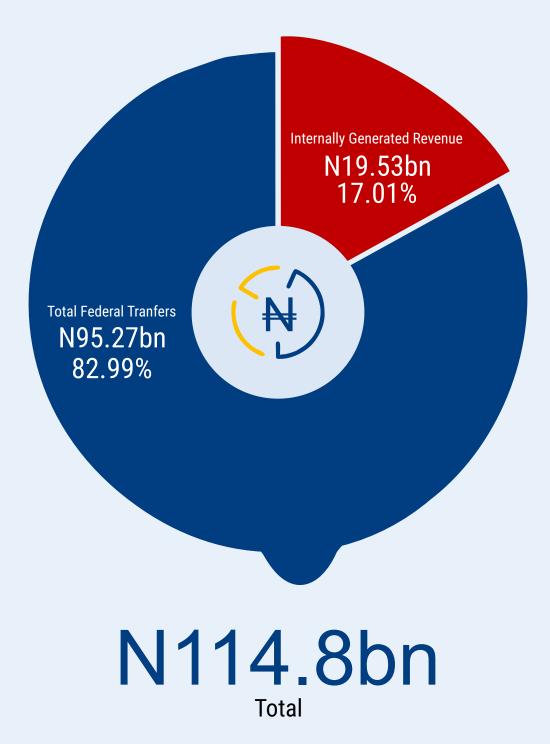


CAPITAL RECEIPTS





FEDERAL TRANSFERS VERSUS IGR





WHERE WILL THE MONEY GO?

EXPENDITURE

RECURRENT EXPENDITURE

RECURRENT DEBT

CRF-Charges

Total Recurrent Debt N15.24bn

RECURRENT NON-DEBT

Personnel Cost **N22.77bn** Overhead Cost **N9.72bn**

CAPITAL EXPENDITURE







EXPENDITURE

total recurrent EXPENDITURE N47.73bn

total capital expenditure N92.bn





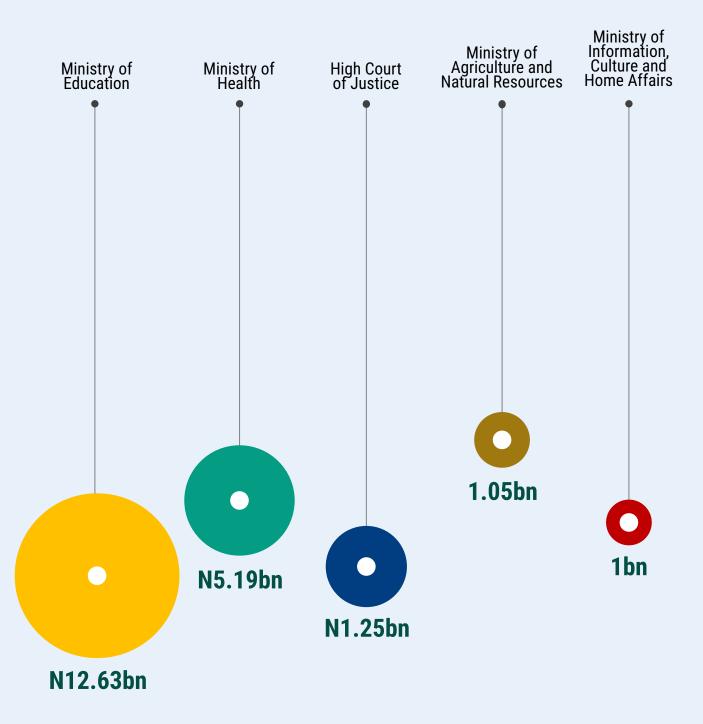
TOP CAPITAL ALLOCATIONS TO MDAS

N16.05bn





TOP SPENDING MDAS



KATSINA STATE 2017 BUDGET

SOME SELECTED CAPITAL PROJECTS



Katsina state plans to spend N140.16bn in 2017.The state government is to generate N19.53bn internally.

The sum of N47.73bn(34.05% of the projected budget) is to be spent on recurrent expenditure while N92.43bn(65.95% of the projected budget) is to be spent on Capital expenditure.

Katsina state External debt stood at \$68.06m while her internal debt stood at N21.45bn as at December 31 2016

Address: 55 Moleye Street, Sabo, Yaba, Lagos, Nigeria

Web: www.yourbudgit.com Twitter: @BudglTng Facebook: facebook.com/budgitng