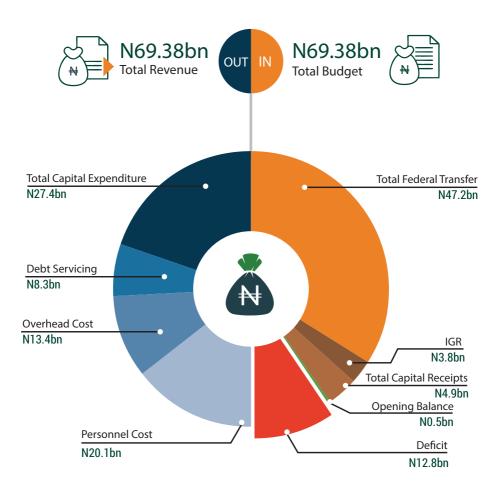
# YOBE STATE<br/>2017 BUDGET(BUDGET OF CONSOLIDATION)







#### FISCAL FRAMEWORK

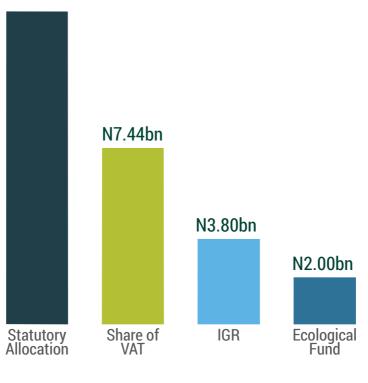




#### **REVENUE COMPOSITION**

Where will the Money come from? RECURRENT REVENUE

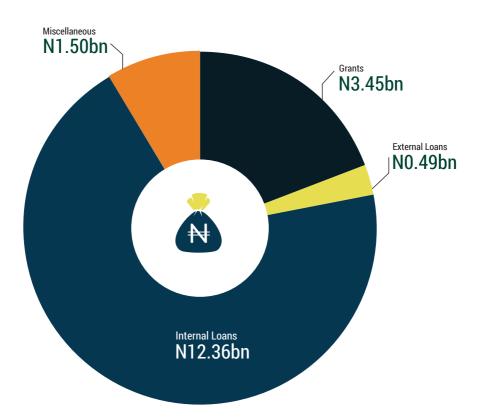
N35.34bn



N51.57bn Total Recurrent Revenue




#### **CAPITAL RECEIPTS**





#### BORROWING PLANS

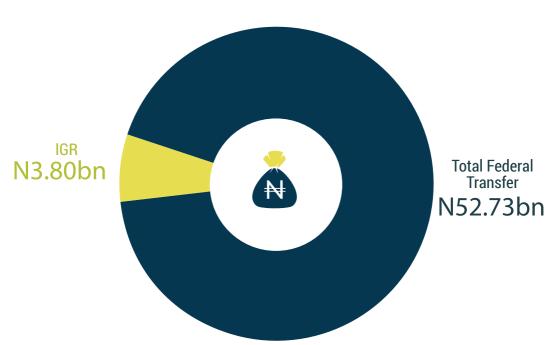


External Loans

## N12.85bn



#### FEDERAL TRANSFERS VERSUS IGR

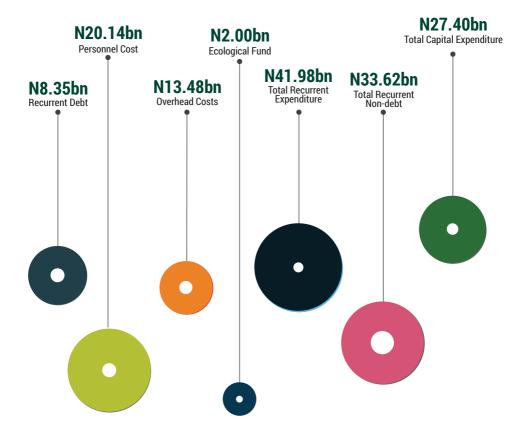


5



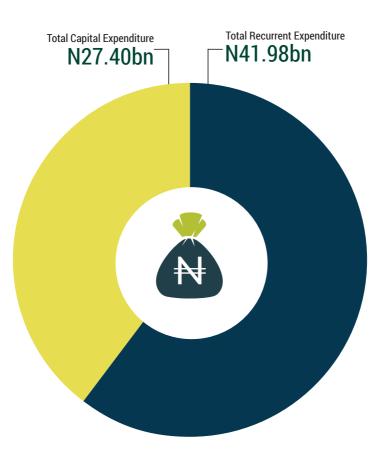
WHERE WILL THE MONEY GO?

#### EXPENDITURE





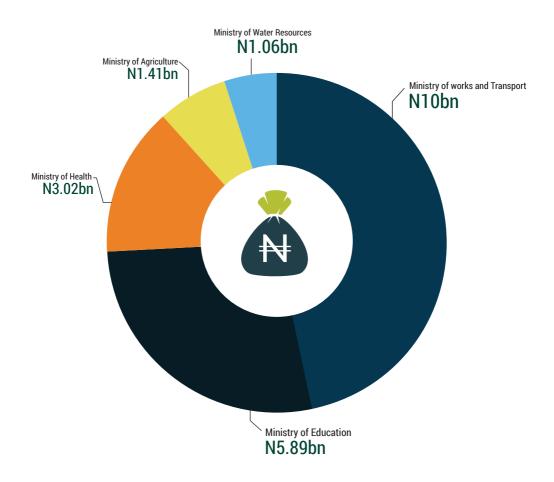
#### TOTAL RECURRENT EXPENDITURE VERSUS TOTAL CAPITAL EXPENDITURE





#### SECTORAL ALLOCATION

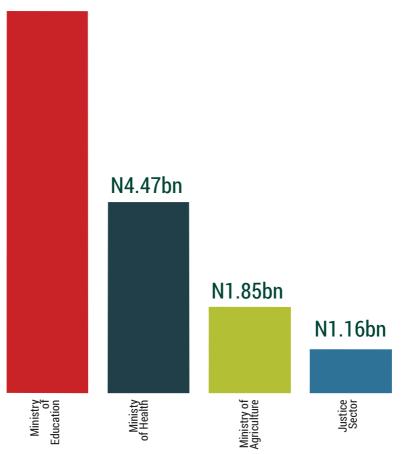
#### TOP CAPITAL ALLOCATIONS





#### TOP SPENDING MDAs

#### N11.88bn





#### YOBE DEBTS



## External Debt \$28.54m



Internal Debt N13.58bn

10

### YOBE STATE 2017 BUDGET

#### SELECTED CAPITAL PROJECTS



Yobe state plans to spend N69.39bn in 2017.The state government is to generate N3.81bn internally.

The sum of N41.98bn(60.50% of the projected budget) is to be spent on recurrent expenditure while N27.41bn(39.50% of the projected budget) is to be spent on Capital expenditure.

Yobe state External debt stood at \$28.54m while Internal debt stood at N13.58bn as at December 31st 2016.

Address: 55 Moleye Street, Sabo, Yaba, Lagos, Nigeria

Web: www.yourbudgit.com Twitter: @BudglTng Facebook: facebook.com/budgitng